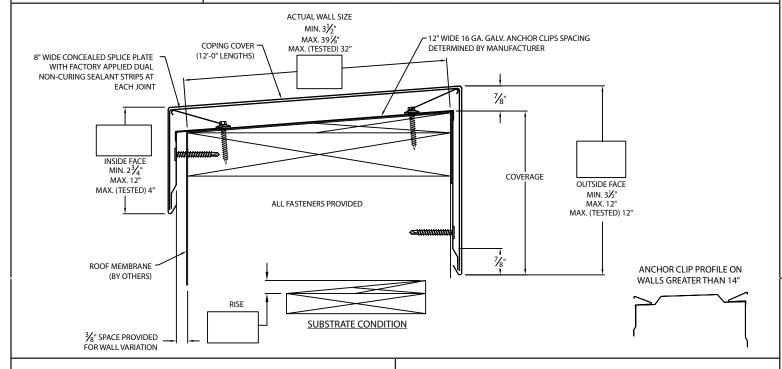


# **SECUREDGE 200 GOLD COPING**

**EXISTING SLOPE** 



# **APPROVALS\***

ANSI/SPRI/FM 4435/ES-1
Test Pressures listed in notes



# MIAMI-DADE COUNTY

#### MATERIAL\*

- ☐ 24 Ga. Galv. Steel☐ 22 Ga. Galv. Steel☐
- 22 Ga. Galv. Steel
- ☐ .040" Aluminum ☐ .050" Aluminum
- □.063" Aluminum
- OTHER:
- Color: \_\_\_\_\_
- Finish:
- Substrate: (For Top Fasteners)
- If substrate is not given, wood fasteners will be provided.
  - ☐ Metal

# **QUANTITIES**

\_\_\_\_\_ Lineal Feet (12'-0" Lengths)

\_\_\_\_\_ Outside Miter (90°)

Inside Miter (90°)

\_\_\_\_ Right Endcaps

\_\_ Left Endcaps

Accessory Type*:	☐ Quicklock (Default)	☐ Welded (Surcharge)
------------------	-----------------------	----------------------

\_\_\_\_\_ Right Endwall Flashing (Coping Version)

Left Endwall Flashing (Coping Version)

Right Endwall Flashing (Splice Plate Version)

\_\_\_\_\_ Left Endwall Flashing (Splice Plate Version)

#### \* NOTES

- Oil canning can occur on larger face heights and wall widths; recommend 22 Ga.,.050" or .063" Aluminum for face height over 8" or wall width over 12".
- 24 ga. Galv and .040" Aluminum coping covers available for wall sizes of 3.5" to 24" ONLY
- Unless otherwise noted, fabrication of miters and accessories are furnished standard utilizing a non-penetrating quicklock joint, then factory sealed watertight.
- Welded accessories require a minimum material thickness of .050" Aluminum
- For non-90 miters, see separate print approval
- Product should be installed per provided installation instructions
- ANSI/SPRI/FM 4435/ES-1 test pressures up to 297 psf (Horizontal) and 513 psf (Vertical)

## **PROJECT INFO**

Project Name:	
Architect:	
Roofing Contractor:	

#### Project Type:

By selecting this box yo confirmed that dimensionare correct. All	u have verified and ons, sizes, and quantities
products will be installed in strict	SHT# 1 of 2
accordance with printed instructions.	12/9/22

Date: \_\_\_\_\_
Carlisle SynTec Systems

Customer Service 866-458-3537 (Metal-Era) SHT# 1 of 2

DATE: 12/9/22

DRN BY: JJC

CKD BY: MM

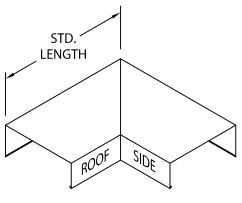
DWG #: 15011-33337

REV: D

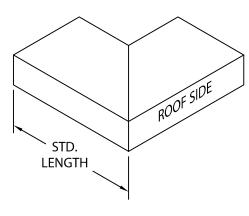


# **SECUREDGE 200 GOLD COPING**

STANDARD ACCESSORIES

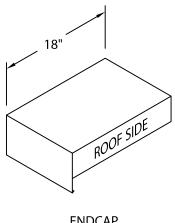




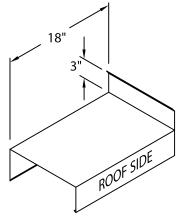


**INSIDE MITER** 

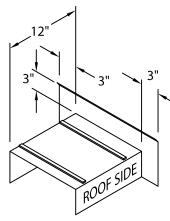
MITER STANDARD LEG LENGTH:
WALL SIZE + 10<sup>1/8</sup>" = LENGTH



ENDCAP (LEFT HAND SHOWN)



ENDWALL FLASHING
COPING VERSION
(RIGHT HAND SHOWN)



ENDWALL FLASHING
SPLICE PLATE VERSION
(RIGHT HAND SHOWN)
(AVAILABLE ONLY IN
.040" WELDED, PAINTED
TO MATCH COPING)

## **NOTES**

Additional accessories are available including:

- Transition Miters
- Straight Transition Miters
- "T" Miters
- "Z" Miters
- Step-up Miters
- Peak / Valley Miters
- Pilaster Caps
- Radius Coping
- Arched Coping

For additional accessory requirements, attach sketches or call manufacturer for assistance.

**Carlisle SynTec Systems**Customer Service

866-458-3537 (Metal-Era) SHT# 2 of 2

DATE: 12/9/22

DWG #: 15011-33337

REV: \_\_\_\_\_D