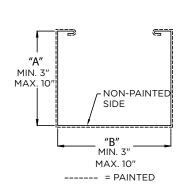


SECUREDGE INDUSTRIAL DOWNSPOUT

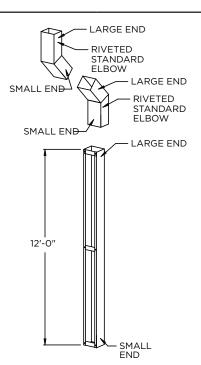
OPEN FACE

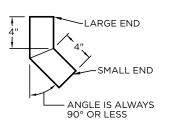


DOWNSPOUT STRAPS

(SELECT STYLE BELOW, IF STYLE IS NOT SELECTED STYLE 2 WILL BE PROVIDED)

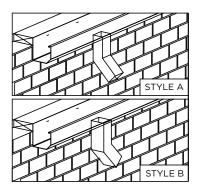
STYLE 1 TO STYLE 2





STANDARD ELBOW

Color:



DIMENSIONS

Downspout Size _____ X _____ B"

MATERIAL

24 Ga. Galv. Steel

22 Ga. Galv. Steel

- ☐.040" Aluminum
- ☐.050" Aluminum
- ☐ .063" Aluminum

OTHER: _

Roofing Contractor:

-	ю	0.0	1	Vο	•

Project Name:

Architect:

NOTES

- Downspout should be 9/16" smaller than

- Product should be installed per provided

- Outlet should be 1/8" smaller than the

the bottom of the gutter

size of the downspout

installation instructions

	By selecting this box you have verified and				
	confirmed that dimensions, sizes, and quantities are correct. All				
	products will be				

installed in strict accordance with printed instructions.

PROJECT INFO

Date: _____

Customer Service 866-458-3537 (Metal-Era) SHT #: _____ of ____

DATE: **09/18/24**

DRN BY: JJC

CKD BY: MM

DWG #: 15013-1731

REV: _____

QUANTITIES

_____ Lineal Feet (12'-0" Lengths)

_____Outlets

_____ Standard Elbows (_____°) 🔲 Style A 🔲 Style B

_____ Standard Elbows (_____°) ___ Style A ___ Style B

Downspout Straps Style 1 Style 2